

Rotary isolator switch

Catalogue number(s): 4 142 61, 4 142 62, 4 412 63

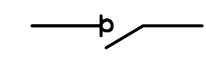
direct current



1. DESCRIPTION - USE

- Modular isolator switch to control direct current electrical circuits.
- This isolator switch is suitable for photovoltaic applications.

Symbol:



- Double break contacts.
- Visible contact indication.
- Number of protected poles: 2.

2. RANGE

Rated current In :

. 16 A / 25 A / 32 A.

Rated voltage:

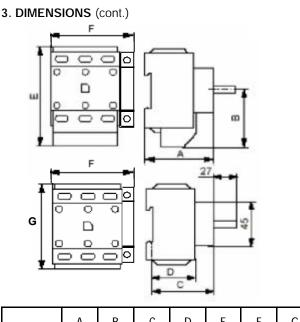
. 600 V DC (direct current)

Catalogue numbers:

- . 4 142 61 model 16 Amp
- . 4 142 62 model 25 Amp
- . 4 142 63 model 32 Amp

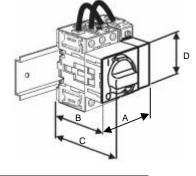
3. DIMENSIONS

16 to 32 A bare isolator switch with and without terminal covers.



Current	A (mm)	B (mm)	C (mm)	D (mm)	E (mm)	F (mm)	G (mm)
16 to 32A	65	57.9	60	42.2	101	71.5	85

16 to 32A rotary isolator switch mounted on DIN rail



Current	A (mm)	B (mm)	C (mm)	D (mm)
16 to 32A	71.5	63	89	45

Technical specification: F01497EN/00 Page 1/3

Upd

Updated: -

Created: 04/04/2012

Rotary isolator switch direct current

4. FITTING - CONNECTION

Fitting:

On DIN 35 rail, product locked onto the rail

by the terminal block.

Screw head:

Combi, slotted and Pozidriv no. 2.

Recommended tightening torque:

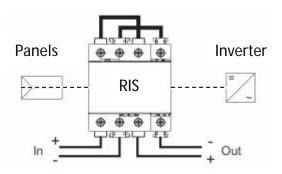
2.5Nm

Lockout:

- Possible in position 0 / OFF = open circuit.
- By padlock (catalogue no. 0 227 97)

Connection:

- From below with 1 or 2 conductors per cage terminal.
- The use of the terminal cover is essential when 2 conductors are fitted per cage terminal.
- The isolator switch takes inverse current.



Stripping:

Catalogue Nos.	4 142 61 to 4 142 63			
Connection with 1 conductor	1.5 to 10mm ²			
1 terminal conductor with or without ferrule	16 mm			
Connection with 2 conductors	2 x 4 or 2 x 6mm ²			
2 terminal conductors with or without ferrule	← → 18 mm			

5. GENERAL CHARACTERISTICS

Rated impulse withstand voltage:

Uimp = 8kV

Insulation voltage:

Ui = 800V

Utilisation category:

DC21B

Rated short time withstand current:

Icw = 400A

Rated short-circuit making capacity:

Icm = 500A

Ambient operating temperature:

 $Min = -25^{\circ}C$ $Max = +70^{\circ}C$

Ingress protection rating:

IP 2X

Impact protection rating:

IK05

Climatic resistance:

- Tropical environment / Damp heat according to IEC 68-2-3 and IEC 68-2-30

- Salt spray resistance / Tropicalisation

UTE C 63-100 Execution 2 followed by 48H of salt spray.

Container mounted:

- Plexo 3
- Marina
- Others ...

6. COMPLIANCE

- Complies with standard IEC / EN 60947-3
- Utilisation category DC21B

Technic al specification: F01497EN/00 Page 2/3

Updated: -

Created: 04/04/2012



Rotary isolator switch direct current

7. ACCESSORIES

- Kit for clutch drive presentation composed of a sleeve, a metal shaft and release device with door locking.
 This kit can be assembled with or without the metal shaft.
 It is also possible to omit the door locking device.
- The sealing kit for clutch drive which is placed behind the unit makes it possible to move from IP 40 to IP 65. The catalogue number for this kit is: 0 222 71.

Kit for clutch drive presentation

